
## **Step 5: The Final Product**



The final product is a rich compost product.....

...suitable for garden, lawn and soil improvement....





...and is available to the public at the Miramar Greenery. San Diego needs everyone to do their part to achieve the 50% diversion goal

## Call your hauler today

to discuss the options you have to start your food diversion program.

The City of San Diego
Environmental Services Department
can provide free technical
assistance for your program.
For more information please call

(858) 694-7000.

Pictures taken from food waste programs at Marine Corps Recruit Depot, Double Tree Hotel Mission Valley SWANA conference 2004 and Del Mar Fair Grounds.




Environmental Services (858) 694-7000 www.sandiego.gov/environmental-services/

Printed on Recycled Paper

This information is available in alternative formats upon request. 9/2004



# How to Implement a Commercial Food Waste



Recycling Program



www.sandiego.gov/environmental-services/

State law requires all
California cities and counties
to reduce the amount of waste
going into their landfills by 50%.
If the City of San Diego
doesn't divert 50% of its
waste by 2005, it may be fined
\$10,000 a day! The diverson of
food waste from disposal will
help the City reach its goal!

## Step 1: In the Kitchen

#### It is Easy to Do!

It starts with a separate bin in the kitchen preparation area.



Different colored bins make it easier for staff to separate food waste and trash. Place bins in easily accessible areas.





## Step 2: What goes in

All food waste. Soiled paper towels and napkins.





It is easy, economical & it makes sense!

You can help preserve landfill space and decrease your disposal costs by implementing a food waste program in your business.

## **Step 3: Outside Storage**

Once the bins are full, take the load outside and dump it in the dumpster, roll-off or compactor.



A ramp leading to the top of the dumpster makes it easier for disposal of the load.







After emptying the containers, rinse them thoroughly before putting them back in the kitchen to avoid undesirable odors.



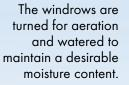
Some participants use a special drain cover to capture the food scraps rinsed from the containers to avoid clogging the drain.

### **Step 4: Composting**

#### Food waste is accepted at the Miramar Greenery for a discounted tipping fee!



The food is mixed with the mulch at the Miramar Greenery.







Screening the product is the last step in the process.